SCHOOLHOUSE BOOTCAMP PRESENTS

How to Update Your Child's Account



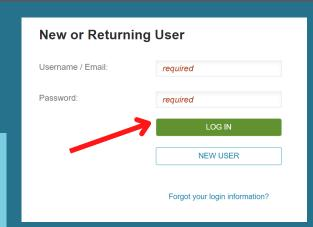
Go to the main web page and click 'My Account'



Sign In Page


Sign into your account. To make an account, click 'New User.'

TIP: If you forget your password, just click
'Forgot your login information.' If you get locked
out, you can also click 'forgot password' and a
password reset email will be sent to you.



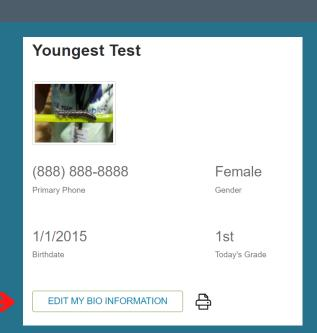
Go to My Account

Click the 3 lines in the top right corner to get to "My Account."
Click on the name of the account you want to edit.



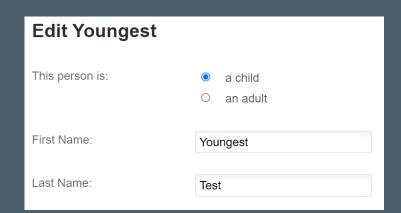
Edit My Bio Information

Once you click on the name of the person you want to edit, scroll down to "Edit My Bio Information" and click it.



Give us some information about your child

Complete all of the information about your child. This information is very important to us - please be detailed and accurate.



When you're finished, be sure to click "Save"

SAVE

Things to Remember

- Please provide accurate, in-depth information on your child. We may need it in the event of an emergency.
- You can update your child's account at any time if information changes